

# CHARACTERISTICS

- Modular stackable reservoirs & Minimum level as standard
- VOLTAGES: 12V AC/DC 24V AC/DC 110V/230V 50/60 Hz, as standard.
- FLOW RATE:
  2,8cm<sup>3</sup>/min
  0,4 ÷ 2,8
  cm<sup>3</sup>/min5,2cm<sup>3</sup>/min
- RESERVOIRS:2, 5, 8 litres
- INTEGRATED
  FIXTURE: for SMP and
  SMPM distributors
- MULTI LUBE CYCLE: multiple sensor counts and selectable prelube function
- DUAL ACCESS PORTS: for convenient refilling and grease return line
- MULTI CONNECTOR
  SYSTEM: allow many electrical connector
   types to be applied to
   the standard product
   to suit varied OEM
   and end user
   requirements
- MINIMUM LEVEL as standard
- 2.8cm<sup>3</sup>/min
  PUMPING UNIT AS
  STANDARD

### APPLICATIONS

- MOBILE PLANT AND VEHICLE LUBRICATION
- MACHINE TOOLS: like glass working machines or wood-working machines.
- HEAVY VEHICLES: like earth moving machines, harvesters and other uses for special machines or vehicles.
- HEAVY INDUSTRIES: like mining or construction.
- CHAIN & GEAR LUBRICATION.

## THE SMALL PUMP PACKAGE WITH BIG FEATURES THE HEAVY DUTY PUMP FOR INDUSTRY AND VEHICLES

#### **DESIGN AND ADVANCED SOLUTIONS**

The **BRAVO** electric pump is a piston pump predisposed to operate with a maximum of three pumping units, with or without internal by-pass. Designed to work with progressive systems, it can feed several independent lines and, combining the outlets of two/three pumping units, the flow can be doubled or tripled.

The pump is available in two versions:

**MANUAL**: can be managed by an external PLC. Since it does not come with an internal control unit, this is the most economic solution for lubricating your systems.

**AUTOMATIC:** with electronic board built-in and local manual start-up. Thanks to the remote button, you can manually start the lubrication cycle on request. Low level sensor and one pumping are included as standard equipment.

- Sturdy and heavy duty design
- Designed for industrial lubrication systems, heavy equipment and farm equipment;
- For progressive systems with many lubrication points;
- Alternative to manual lubrication
- Multiple pumping units
- VARIO-DRIVE control, the pump motor management system that protects and electronically adjusts the pumping system (automatic version).
- Multi-connector system: allows application of many types of standard connectors for the electrical connection. An OEM connection can also be created on request.

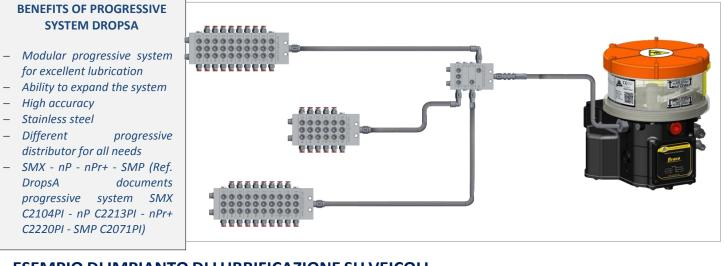
#### **TECHNICAL INFORMATION**

TECHNICAL CHARACTERISTICS				
Number of outlets / pumping elements1 (3 max.)				
Outlet thread	1/4" BSP			
Nominal output per pump element (20 RMP) *	2,8 cm³/min (0.17 in³/min) 5,2 cm³/min (0.31 in³/min) 0,4 ÷ 2,8 cm³/min (0.02 ÷ 0.17 in³/min) - Adjustal			
Working pressure	280 bar (4061 psi)			
Integrated By-pass pressure (if present)	320 bar ±30 bar (4641 psi ±435 psi)			
Reservoir Capacity	2 – 5 – 8 litres (0.53 – 1.32 – 2.11 gallons)			
Max Grease capability	Grease NLGI 2			
Operating temperature	-25℃ ÷ +80℃			
Storage temperature	-30°C ÷ +90°C			
Protection grade	IP65 (IP 69K with special equipment)			

**BRAVO** 



## **BRAVO - THE EXTENTION OF THE PROGRESSIVE SYSTEM**

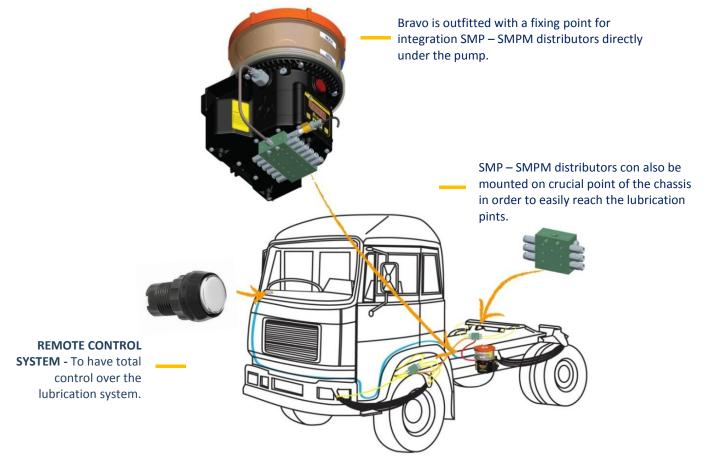


### ESEMPIO DI IMPIANTO DI LUBRIFICAZIONE SU VEICOLI

Bravo is the cost effective solution for many type of vehicles like: heavy equipment, farm equipment and other special vehicles. The complete lubrication system typically comprises:

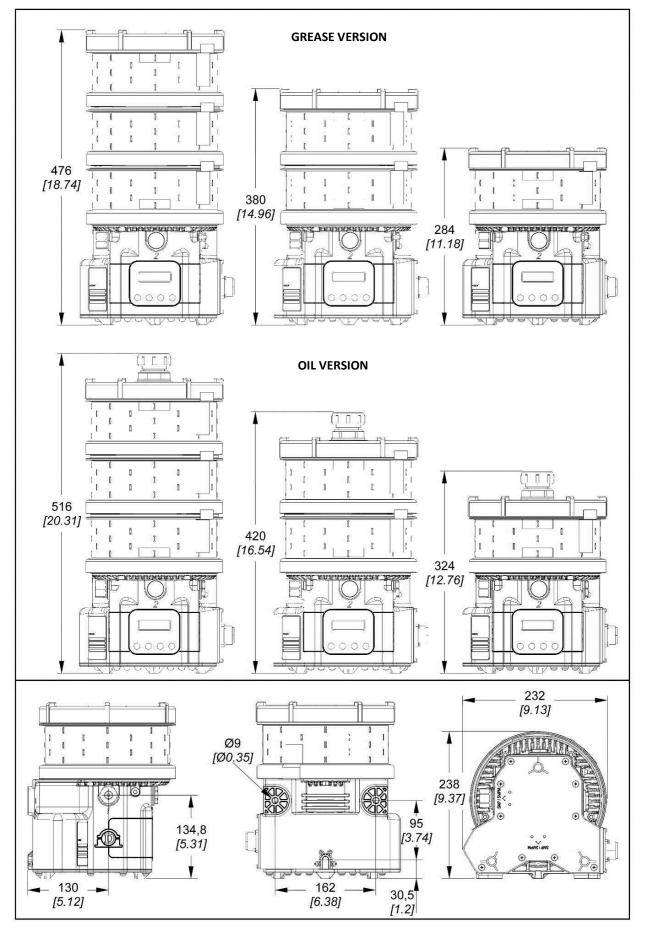
- 1. Bravo pump
- 2. Dividers
- 3. Remote status lamp with button

With just a status lamp & button placed in the vehicle cabin, the driver always knows the status of the lubrication system. Whenever needed an extra lubrication cycle, is just a push of a button.





#### **DIMENSIONS** (NOT TO SCALE)



Dimensions in mm [in]



### **ORDERING INFORMATION**

VERSION	LUBRICANT	VOLTAGE	RESERVOIR	Part. No.
			21	0888400
		110V/230V	51	0888401
	GREASE		81	0888402
	GREASE	12V/24V	21	0888403
			51	0888404
AUTOMATIC			81	0888405
VERSION		110V/230V	21	0888415
			5	0888416
	OIL		81	0888417
	UL		21	0888418
		12V/24V	5	0888419
			81	0888420
			21	0888406
		110V/230V	51	0888407
			81	0888408
			21	0888409
	GREASE	12V	51	0888410
			81	0888411
		24V	21	0888412
			5	0888413
MANUAL			81	0888414
VERSION		110V/230V	21	0888421
			51	0888422
			81	0888423
		12V	21	0888424
	OIL		51	0888425
			81	0888426
		24V	21	0888427
			51	0888428
			81	0888429

	PUMPING ELEMENTS		
	DESCRIPTION		
	Ø6 mm pumping element with integratedby-pass (included 1 notch)	0888058C	
	Pumping element with fixing flow rate (5,2 cm <sup>3</sup> /min - without by-pass 2 notches)	0888391	
	Pumping element with fixing flow rate (2,8 cm <sup>3</sup> /min - without by-pass 1 notch)	0888156	
	Pumping element with adjustable flow rate (0,4 $\div$ 2,8 cm <sup>3</sup> /min - without by-pass)	0888555	

ACCESSORIES			
DESCRIPTION	PART NO.		
Remote control switch and lamp 12V	0039433		
Remote control switch and lamp 24V	0039434		
Grease cartridge filling kit	0888038		
400 cc Grease cartridge (NLGI 2)	1524952		
P69K protection plug connector	0038966		
Screws for SMP-SMPM base installation	0010509		
IP69K Protection kit	0888470		



#### CONNECTORS

	CONNECTION	push-p	ull FEMALE CONNECTOR	A	AILABLE CO	NNECTIONS	
PART NUMBER	DESCRIPTION	PART NUMBER	DESCRIPTION	Power Supply	Alarm contact	Cycle sensor	Externa button
0888102	"Amph" Connector	0039828	"Amph" Connector	•	٠	•	•
0888059	4 "MPM" connectors	0039976	"MPM" connector	•	•	•	•
0888141	2 "MPM" connectors	0039976	"MPM" connector	•	•		
0888139	1 "MPM" connector 3 "M12" connectors	0039976 0039999	"MPM" connector "M12" connector	•	•	•	•
0888142	1 "MPM" connector 1 "M12" connectors	0039976 0039999	"MPM" connector "M12" connector	•	•		
0888437	IP69K – 12V/24V	0038963 0039835	3 pin IP69K Connector 4 pin IP69K Connector	•	•	•	•
		1	10V/230V AUTOMATIC VERSIC	DN .		I	
	CONNECTION		push-pull FEMALE CONNECTOR		AILABLE CO	NNECTIONS	
PART NUMBER	DESCRIPTION	PART NUMBER	DESCRIPTION	Power Supply	Alarm contact	Cycle sensor	Externa button
0888134	4 "MPM" connectors	0039976	"MPM" connector	•	٠	•	•
0888138	2 "MPM" connectors	0039976	"MPM" connector	•	•		
0888136	1 "MPM" connectors 3 "M12" connectors	0039976 0039999	"MPM" connector "M12" connector	•	•	•	•
0888137	1 "MPM" connectors 1 "M12" connectors	0039976 0039999	"MPM" connector "M12" connector	•	•		
0888472	IP69K – 110V	0038963 0039835	3 pin IP69K Connector 4 pin IP69K Connector	•	•	•	•
0888474	IP69K – 230V	0038963 0039835	3 pin IP69K Connector 4 pin IP69K Connector	•	•	•	•
	1		12V/24V MANUAL VERSION				
CONNECTION push-pull FEMALE CONNECT		oull FEMALE CONNECTOR	AVAILABLE CONNECTIONS				
PART NUMBER	DESCRIPTION	PART NUMBER	DESCRIPTION	Power Supply	Alarm contact	Cycle sensor	Externa button
0888141	2 "MPM" connectors	0039976	"MPM" connector	•	•		
0888142	1 "MPM" connectors 1 "M12" connectors	0039976 0039999	"MPM" connector "M12" connector	•	•		
			110V/230V MANUAL VERSION	1			
	CONNECTION	push-p	ull FEMALE CONNECTOR	A	AILABLE CO	NNECTIONS	
PART NUMBER	DESCRIPTION	PART NUMBER	DESCRIPTION	Power Supply	Alarm contact	Cycle sensor	Externa buttor
0888138	2 "MPM" connectors	0039976	"MPM" connector	•	٠		
0888137	1 "MPM" connectors 1 "M12" connectors	0039976 0039999	"MPM" connector "M12" connector	•	•		

C2114PE WK 51/20

Dropsa products can be purchased at Dropsa branches and authorised distributors. Go to www.dropsa.com/contact or write to sales@dropsa.com www.dropsa.com Distributor Info: